

UTG Broach Grinders

The Star UTG Series are CNC driven Universal Tool Grinders and are unsurpassed in versatility and performance. The UTG Series of Star grinders excel at grinding round and flat broaches, straight and spiral gash hobs, shaper cutters, spiral broaches, slab mills, rack gear cutters, and worm gear hobs with diameters from 3 mm (1/8 inch) to 305 mm (12 inches). Our machines are built in the USA and are backed with the best warranty, service, and training in the industry.


Features

- FANUC 6-Axis CNC controller with digital servo motors
- Standard and custom software solutions available for a wide range of applications.
- Dual probe system for work piece and grinding wheel setup
- · Manual HSK wheel pack mounting
- Movable A-Axis headstock for tools up to 3200 mm
- · Glass scales on all linear axes
- · On board programmable wheel truing



Options

- Engineered tailstocks and steady rests
- · Grinding wheel auto-sticking capabilities for unmanned operations
- · Various coolant system and mist collecting options



6-Axis design allows for (3) rotary motions and (3) linear motions and are simultaneously controlled allowing for the manufacturing and re-sharpening to today's most demanding designs.



Standard screw actuated tailstock allows for the precise work between centers. Rail mounted, the tailstock can be easily moved to accommodate different setup lengths.

UTG 6-Axis Machine Specifications


The wheel truing cycle is programmed into the machine. Simply enter the amount of stock removal and the machine automates the cycle.

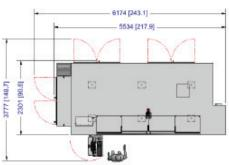


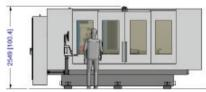
The dual probe system allows for a part probe to locate the cutting edges of the workpiece and reference it to the machine while the wheel probe (shown) locates the grinding wheel relative to the workpiece.



Machine Dimensions







	Metric	Inch
Base Machine Dimensions (L x W x H)	5500 x 2300 x 2500 mm	18.2' x 7.6' x 8.4'
Total Weight: Base Machine	15,000 kg	33,000 lbs
Maximum Workpiece Diameter	305 mm	12 inches
Maximum Workpiece Length	3200 mm	126 inches
A - Axis Workhead Spindle 360° Rotation	60 rpm	60 rpm
B - Axis Grinding Spindle Swivel 180° Total	22 rpm	22 rpm
C - Axis Grinding Spindle Swivel +/- 30°	25 rpm	25 rpm
X - Axis Horizontal Travel	450 mm	17.7 inches
X - Axis Travel Speed	5000 mm/min	200 inches/min
Y - Axis Vertical Travel	400 mm	16 inches
Y - Axis Travel Speed	5000 mm/min	200 inches/min
Z - Axis Horizontal Travel	2680 mm	106 inches
Z - Axis Travel Speed	5000 mm/min	200 inches/min
Grinding Spindle Speed	10,000 rpm	10,000 rpm
Peak Spindle Horsepower	7 kw	10 hp
Maximum Grinding Wheel Diameter	203 mm	8 inches
Smallest Programmable Movement - Linear	0.0001 mm	0.000004 inches
Linear Axis Glass Scale Feedback Resolution	0.00254 mm	0.0001 inches
Smallest Programmable Movement - Rotary	0.0001 deg	0.0001 deg
Optional High Accuracy Encoder	0.000000536 deg	0.00000536 deg
Rotary Axis Feedback Resolution: A-axis	0.00000006 deg	0.00000006 deg
Rotary Axis Feedback Resolution: B-axis	0.00000006 deg	0.00000006 deg

- * Dependent upon grinding operation being performed
- * Specifications for UTG 2400 Shown



Star SU LLC 5200 Prairie Stone Parkway, Suite 100 Hoffman Estates, IL 60192

Tel.: 847 649 1450
Fax: 847 649 0112
e-mail: sales@star-su.com
web: www.star-su.com

Star Cutter Company Elk Rapids Engineering 210 Industrial Park Drive Elk Rapids, MI 49629-0728 Tel.: 231 264 5661

Tel.: 231 264 5661
Fax: 231 264 5663
e-mail: sales@starcutter.com
wwb: www.starcutter.com